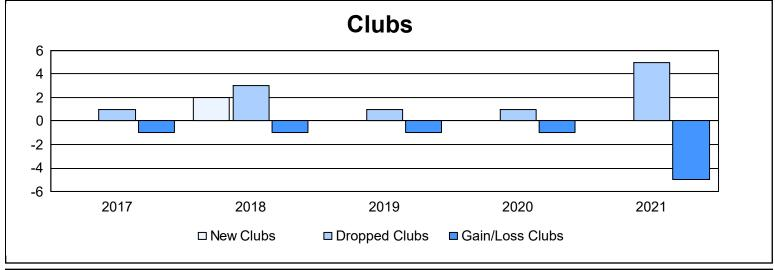
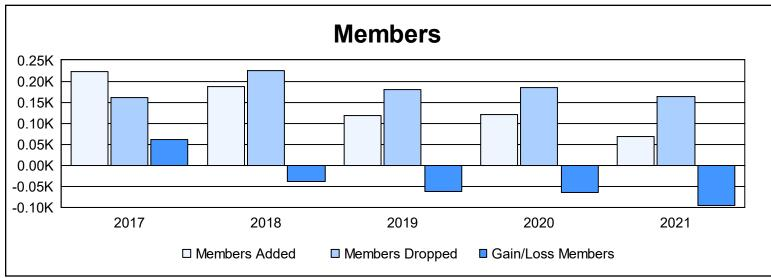
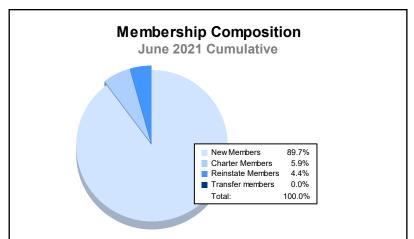
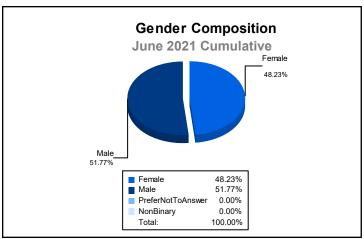
District LC 4 As of June 2021 Cumulative

Year	New Clubs	Dropped Clubs	Gain/ Loss Clubs	New Members	Charter Members	Reinstate Members	Transfer Members	Total Member Added	Total Members Dropped	Gain/ Loss Members
2016-2017	0	1	-1	218	1	2	1	222	161	61
2017-2018	2	3	-1	131	50	4	1	186	225	-39
2018-2019	0	1	-1	111	0	3	3	117	179	-62
2019-2020	0	1	-1	97	7	1	15	120	185	-65
2020-2021	0	5	-5	61	4	3	0	68	164	-96
Average	0	2	-2	124	12	3	4	143	183	-40









MBR0065 Page 2 of 2 5/10/2022 2:54:22AM